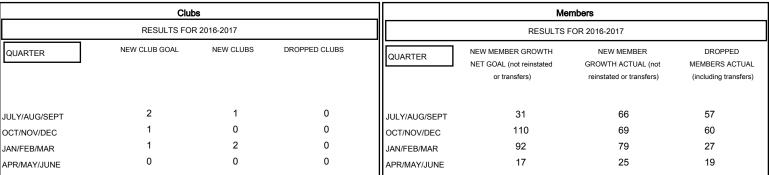


MONTHLY MEMBERSHIP PROGRESS REPORT

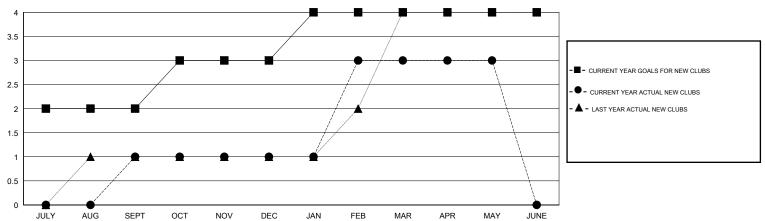
District 20 K1

Results as of: 5/31/2017

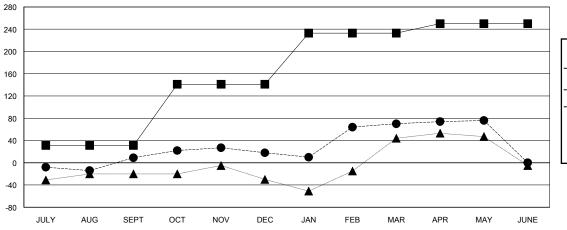




GOALS AND ACTUAL NEW CLUBS CUMULATIVE



GOALS AND ACTUAL MEMBERS CUMULATIVE



- ■ - NEW MEMBER GROWTH NET GOAL	
■ NEW MEMBER GROWTH ACTUAL	
- A - LAST YEAR MEMBERSHIP ACTUAL	

DROPPED CLUBS: 0	
DROPPED MEMBERS	
DECEASED	16
CLUB CANCELLED	0
OTHER	147
TOTAL	163

47 CLUBS OF 78 ADDED 1 OR MORE <u>G</u>	GENDER DISTRIBUTION	
	MALE	796 (38.20%) 1,288 (61.80%)

CLICK HERE FOR CUMULATIVE
MEMBERSHIP DATA

TOTAL FAMILY UNIT MEMBERS 205

FAMILY MEMBERS PAYING HALF 111

DUES